

Request to lift a pronouncement of undesirability or an entry ban

You can use this form to submit a request to lift a pronouncement of undesirability or an entry ban, You can submit this request yourself, but you can also give someone else permission to submit this request on your behalf.

1	Your personal details	
1.1	V-number (if known)	
1.2	Name (as stated in the passport)	Surname
		First names
1.3	Have you used different names (aliases) before?	□ No □ Yes > State below all aliases you have used before □
1.4	Sex	□ Male □ Female
1.5	Date of birth	Day Month Year
1.6	Place of birth	
1.7	Country of birth (as stated in the passport)	
1.8	Nationality	
1.9	Civil status	□ unmarried (single or living together) □ married □ registered partnership □ divorced □ widow/widower

1.10	Details passport	Number
		Country
		Valid from (date) Day Month Year
		to (date) Day Month Year
1.11	Address outside the Netherlands	Street
		Number
		Postcode
		Town
		Country
1.12	Address in the Netherlands (if applicable)	Street
		Number
		Postcode
		Town
1.13	Telephone number	
1.14	E-mail	

2 Details of the authorised representative (if applicable)

	> Please submit an authorisation signal lawyer, an authorisation is not necess	ned by the foreign national with this request. If the authorised person is a sary.
2.1	Company name (if applicable)	
2.2	Name of authorised representative	
2.3	Name of contact person (if applicable)	
2.4	Postal address	Street
		Number
		Postcode
		Country
2.5	Telephone number	
2.6	E-mail	
3	Request for lifting	
	You hereby request for the (temporar	y) lifting of:
	> Tick what is applicable	
	☐ Your pronouncement of undesira☐ Your entry ban (738/773)	bility (736)
3.1	Are you requesting for <u>temporary</u> lifting?	☐ Yes ☐ No
3.2	What is the reason for your request for (temporary) lifting? Are	
	changed exceptional circumstances in your personal situation or family	
	situation applicable?	

3.3 Departure date

- > In case of a pronouncement of undesirability: When did you depart from the Netherlands?
- > In case of an entry ban: When did you leave the territory of the EU (without Ireland), plus Norway, Iceland and Switzerland?

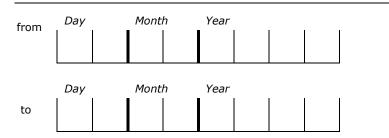
Day	Month		Year				

> You must submit evidence of this (see section 4 Documents)

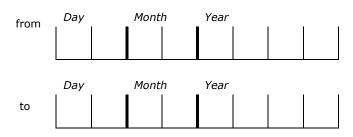
3.4 Your residence since departure

- > In case of a pronouncement of undesirability: In which countries did you stay after your departure from the Netherlands?
- > In case of an entry ban: In which countries did you stay after leaving the territory of the EU (without Ireland), plus Norway, Iceland and Switzerland?
- > You must submit evidence of this (see section 4 Documents)

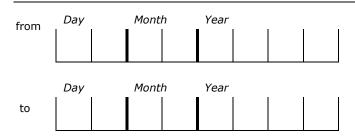
Country



Country



Country



3.5 > In case of a pronouncement of undesirability: How long have you stayed outside the Netherlands?

> In case of an entry ban: How long have you stayed outside the territory of the EU (without Ireland), plus	
Norway, Iceland and Switzerland?	

4 Documents

Official documents

Have official documents from abroad legalised and translated into Dutch, English, French or German. You can find information about legalisation and translation on www.ind.nl/legalisation-translation.

You can find more information on the website of the IND about what is needed to request for lifting of a pronouncement of undesirability https://ind.nl/en/pronouncement-of-undesirability or an entry ban https://ind.nl/en/entry-ban.

In case of a request to lift a **pronouncement of undesirability** you must enclose these items of evidence:

- Copies of all pages of your current passport. Also copy the empty pages.
- Copies of all pages of all passports you have held since your departure from the Netherlands. Also copy the empty pages.
- An appendix Antecedents Certificate filled in and signed by you.
- Documents showing the countries and places in which you have lived since your departure from the Netherlands.
- Official documents from the government of each country where you have been since your pronouncement of undesirability. This document must say that you have not committed any serious crimes in the country, and that you are not at present being prosecuted for a criminal offence in the country.

Do you need to be in the Netherlands temporarily? Then also send this information:

- Date of your arrival in the Netherlands and the place where you will enter the Netherlands.
- Flight numbers of the outward and return flights.
- A list of all places you will stay in the Netherlands. And evidence that provides certainty about your stay and the costs involved in it.
- In case of a criminal action: information about the state of affairs and course of your criminal action.

If you give someone else permission to request for lifting for you then also enclose:

• an authorisation with your signature.

In case of a request to lift an **entry ban** you must enclose these items of evidence:

- Copies of all pages of your current passport. Also copy the empty pages.
- Copies of all pages of all passports you have held since you left the territory of the EU (without Ireland), plus Norway, Iceland, Liechtenstein and Switzerland. Also copy the empty pages.
- An appendix Antecedents Certificate filled in and signed by you.
- Documents showing the countries and places in which you have lived since you left the territory of the EU (without Ireland), plus Norway, Iceland, Liechtenstein and Switzerland; and
- Official documents from the government of each country where you have been since your entry ban. This document must say that you have not committed any serious crimes in the country, and that you are not at present being prosecuted for a criminal offence in the country.

Do you need to be in the Netherlands temporarily? Then also send this information:

- Date of your arrival in the Netherlands and the place where you will enter the Netherlands.
- Flight numbers of the outward and return flights.
- A list of all places you will stay in the Netherlands. And evidence that provides certainty about your stay and the costs involved in it.
- In case of a criminal action: information about the state of affairs and course of your criminal action.

If you give someone else permission to request for lifting for you then also enclose:

an authorisation with your signature.

5 Signing the request

- ✓ I declare I have completed this form truthfully.
- ✓ I know that the personal details supplied will be processed in connection with the Aliens Act 2000 and will be passed on to authorities that need these personal details for that purpose.

5.1	Name	
5.2	Place and date	Place
		Day Month Year
5.3	Signature	

6 Submitting the request

Please send this request with the supporting documents to the following address:

IND Titel en Identiteit Postbus 10 9560 AA Ter Apel

Processing of personal data

The Immigration and Naturalisation Service (IND) processes personal data when it processes your application, notification, or request. This means that if needed the IND will request data from you yourself and other organisations or persons. The IND also uses and stores data and shares them with other organisations. When doing so, the IND strictly adheres to the stipulations of privacy legislation. For instance, the IND must treat data safely and with due care. The law also gives rights. At your request, you are allowed to see which data on you the IND processes. You can also get information on why the IND does so and to whom your data have been passed on. On www.ind.nl you can read how the IND processes your data and which rights you have. You can also read how to use your rights.